

Fish Wall Decor


Installation Guide

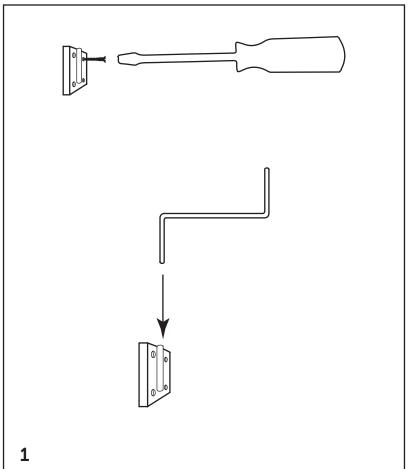



every piece a conversation

Fish Wall Decor

Wall Mounting







Attach the wall hanger on wall surface using screws.

Insert rotaion pin into wall hanger cylindrical hole.

Place cylindrical hole on back of fish onto the rotation pin.

Adjust fish to prefered position.

(screws not included)

